Fund fact sheet

Mergence Domestic CPI + 4% Fund

30 September 2019 - Issued: 11 October 2019



OVERVIEW

Fund Purpose Generate a real return above inflation

whilst minimising medium term risk

Investment Style Absolute Return

Benchmark Headline Consumer Price Index + 4%

Investment VehicleSegregatedInception dateNovember 2009

Number of Months 119

Fund Size R 1.928 billion
Minimum Investment R100 million

Management Fee Subject to mandate (usually between

0.50% and 1.00% per annum)

Performance fees Negotiable

INVESTOR PROFILE

The Fund is suitable for institutional investors:

- who believe that the risk of monetary loss is more important than the risk of underperforming the equity markets
- who seek a real return above inflation independent of the overall equity market returns
- who seek an investment solution with a strong focus on medium term capital preservation, while aiming to produce significant growth over the long term

INVESTMENT OBJECTIVE

The Fund is managed with the objective of producing a real return of CPI plus 4% per annum over the longer term while preserving capital over rolling 12-month periods. It may underperform relative to overall equity markets due to its focus on capital preservation and long-term capital growth.

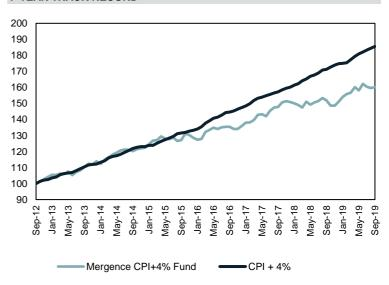
PERFORMANCE DETAILS

Period	Fund	CPI + 4%	ALBI	ALSI
1 Month	0.38%	0.59%	0.51%	0.19%
3 Months	-1.22%	1.97%	0.74%	-4.57%
6 Months	2.31%	4.71%	4.46%	-0.83%
1 Year	5.52%	8.34%	11.42%	1.86%
3 Years (p.a.)	5.77%	8.67%	8.90%	5.07%
5 Years (p.a.)	5.91%	8.91%	8.28%	5.32%
7 Years (p.a.)	6.97%	9.34%	7.17%	9.59%
Since inception (p.a.)*	8.01%	9.11%	8.81%	10.83%

*Inception: November 2009

incoption. November 2005							
Year	Fund	CPI + 4%					
2019 (YTD)	6.04%	6.18%					
2018	0.12%	9.18%					
2017	11.01%	8.62%					
2016	5.82%	10.61%					
2015	5.05%	8.77%					
2014	7.37%	9.80%					
2013	9.23%	9.31%					
2012	16.34%	9.61%					
2011	6.78%	10.18%					
2010	9.09%	7.49%					
2009 (2 months)	3.08%	0.99%					

7-YEAR TRACK RECORD



INVESTMENT MANDATE

The Fund is managed with an absolute return orientation, and is structured to generate a return of 4% above inflation at a low level of risk. It is broadly diversified across asset classes including equities, listed property, conventional bonds and inflation-linked bonds. The Fund employs active asset allocation and derivative hedging to manage and reduce downside risk.

RISK OF MONETARY LOSS

The recommended investment term for this Fund is 5 years or longer. While the return expectations should be set at periods over 5 years, the Fund has an objective not to lose money over any rolling 12-month period. As a result, declines over any 36-month period are unlikely. Note that while capital preservation is our intent, this is not a guaranteed fund.

RISK ANALYSIS

Risk Measure	Fund
Annualised Return	8.01%
Standard Deviation	4.37%
Sharpe Ratio	0.47
Sortino Ratio	1.07
Maximum Gain	3.83%
Maximum drawdown	-3.09%
Positive Months	68.91%
Highest rolling 1-year return	16.34%
Lowest rolling 1-year return	-1.83%
Beta to JSE All Share	0.34
Correlation to JSE All Share	0.93

Fund fact sheet

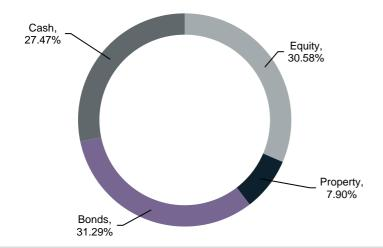
Mergence Domestic CPI + 4% Fund

30 September 2019 - Issued: 11 October 2019



FUND STRUCTURE

Asset Allocation (Effective)



Top 10 Equity Holdings

	% of Category	% of Total
Naspers	14.86	4.54
BHP Billiton	9.43	2.88
Anglo American	7.59	2.32
Richemont	6.30	1.93
Standard Bank	6.18	1.89
FirstRand	5.73	1.75
MTN	5.63	1.72
Prosus	4.57	1.40
Brait	4.02	1.23
Mondi plc	4.01	1.23

MONTHLY PERFORMANCE RETURNS

	JAN	FEB	MAR	APR	MAY	JUN	JUL	AUG	SEP	OCT	NOV	DEC
2019	1.92%	1.20%	0.49%	2.24%	-1.21%	2.54%	-1.14%	-0.45%	0.38%			
2018	-0.58%	-0.67%	-1.07%	2.45%	-1.17%	0.90%	0.57%	1.23%	-0.99%	-2.07%	-0.05%	1.67%
2017	1.56%	0.11%	1.01%	2.38%	0.25%	-0.91%	2.44%	1.41%	0.19%	1.92%	0.52%	-0.32%
2016	-0.82%	0.29%	3.47%	0.96%	1.02%	-0.57%	0.74%	0.31%	-0.05%	-0.98%	0.01%	1.37%
2015	1.90%	1.79%	0.22%	1.77%	-1.06%	-0.26%	0.82%	-1.67%	0.47%	3.08%	-0.58%	-1.43%
2014	-1.42%	2.36%	1.36%	1.32%	1.13%	1.08%	0.48%	-0.15%	-0.65%	0.99%	0.43%	0.25%
2013	1.20%	-0.12%	0.87%	-0.37%	1.47%	-2.06%	1.89%	0.99%	1.88%	1.88%	-0.46%	1.78%
2012	2.30%	1.22%	0.38%	1.60%	-0.68%	1.55%	1.88%	1.70%	1.11%	1.28%	1.50%	1.44%
2011	-0.46%	1.19%	-0.07%	1.82%	0.12%	-0.35%	0.15%	1.43%	-0.88%	2.56%	1.12%	0.00%
2010	-1.29%	0.66%	3.83%	0.07%	-1.90%	-1.08%	3.32%	-0.58%	2.93%	1.16%	0.18%	1.60%
2009											1.58%	1.48%

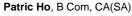
Please note that there are risks associated with financial products and past performance is not necessarily an indication of future performance.

PORTFOLIO MANAGEMENT



Dirk Steyn, BSc, B Eng and MSc (Financial Mathematics)

Dirk joined Mergence Investment Managers in 2007 in the role of Quantitative Analyst whilst completing a Masters in Financial Mathematics at University of Cape Town. Since then he has fulfilled various roles in the investment process including risk manager and fixed income analyst. Since 2015 Dirk has worked in fixed income and cash management at Mergence and is Portfolio Manager in the Absolute Return Funds team.



Head: Absolute Return Funds, Portfolio Manager



Patric has over 33 years' experience in investments. He started his investment career in 1986 doing stockbroking research at a large domestic stockbroker. In 1990 he joined Fedsure as Investment Manager with both research and portfolio management responsibilities. From 1995 to 1998 he relocated to Australia and helped establish a specialist stockbroking operation in Perth. Patric returned to South Africa in 1998 and rejoined Fedsure Asset Management as Chief Investment Officer until 2001. Thereafter he was Chief Investment Officer at Eskom Pension and Provident Fund for a period of seven years before relinquishing this role to set up and manage an absolute return portfolio during his final three years at the fund. Patric joined Mergence in 2012 as Portfolio Manager, Absolute Return Funds and brings with him years of investment management experience at a senior level, and a highly successful record of managing absolute return funds.

Mergence Investment Managers (Pty) Ltd (Mergence), Reg No.2004/021426/07, is a licensed financial services provider under the Financial Advisory and Intermediary Services Act No. 37 of 2002 (FAIS) (FSP No 16134) and is approved by the Registrar of Financial Services Providers (www.fsb.co.za). The availability of a complete list and description of all of the firm's GIPS composites is available upon request. Additional information regarding policies for calculating and reporting returns is available upon request. Though Mergence take care in the accuracy of data, we take no responsibility for any information contained herein or attached. Such information not does it constitute financial, tax, legal, investment or other advice, including but not limited to "advice" as defined in FAIS. Mergence does not guarantee the suitability or potential value of any information found in this communication. The user of this communication should consult with a qualified financial advisor before relying on any information found herein and before any decision taking action in reliance thereon. The user of any information should be aware that the market fluctuate and the value of investments and that changes in rates of exchange may have an effect on the value, price or income investments. Therefore it is possible that an investor may not retain the full amount invested. Past performance is not necessarily a guide to future investment performance. Fund performance figures are gross of management fees, net of all applicable withholding & gross of SA capital gains taxes.