## Fund fact sheet

# Mergence ESG Equity Fund

30 November 2020 - Issued: 20 December 2020



| OVERVIEW            |  |   |       |  |
|---------------------|--|---|-------|--|
| Equity Risk Profile | Low  | Moderate                                  | High  |  |
|                     | Generate capital growth over the long terr<br>and promote companies with better tha<br>average ESG performance |   |       |  |
| Investment Style    | Relative Return  |   |       |  |
| Benchmark           | FTSE/JSE Shareholder Weighted Index<br>[SWIX]  |   |       |  |
| Investment Vehicle  | Segregated / Poo   | bled                                      |       |  |
| Inception date      | 17 June 2010   |   |       |  |
| Number of Months    | 125  |   |       |  |
| Fund Size           | R 17,651 million   |   |       |  |
| Minimum Investment  | R 50 million / none for pooled   |   |       |  |
| Management Fee      | Subject to manda and 0.70% per a   | ate (usually between (<br>nnum, excl VAT) | ).55% |  |
| Performance fees    | Negotiable   |   |       |  |

## INVESTMENT OBJECTIVE

The objective of the Mergence ESG Equity Fund is to outperform the JSE Shareholder Weighted Index [SWIX] while investing in companies with better than average Environmental, Social and Governance performance.

The fund is constructed relative to a SWIX benchmark with overweight positions in those stocks that practice good governance, have a low environmental impact and conduct their business in a socially responsible manner.

The ESG performance of the holdings of the fund are monitored through objective measures and management interaction and the overall ESG performance of the fund is monitored versus benchmark to ensure that the fund is delivering on both its financial and ESG objectives.

### INVESTOR PROFILE

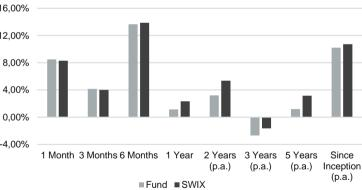
### The Fund is suitable for investors who:

- seek financial return whilst supporting responsible investing that promotes positive ESG practices by listed companies;
- believe long term equity exposure adds value;
- know the nature of equity exposure, in that there is entry risk and the potential of capital loss.

## PERFORMANCE\*\* SUMMARY

| Period                               | Fund   | SWIX   | 16,00% |             |
|--------------------------------------|--------|--------|--------|-------------|
| Tracking Error                       | 2,01%  |        |        |             |
| 1 Month                              | 8,50%  | 8,31%  | 12,00% |             |
| 3 Months                             | 4,14%  | 4,00%  | 8,00%  |             |
| 6 Months                             | 13,65% | 13,89% |        |             |
| 1 Year                               | 1,15%  | 2,34%  | 4,00%  |             |
| 2 Years (p.a.)                       | 3,20%  | 5,37%  |        |             |
| 3 Years (p.a.)                       | -2,70% | -1,64% | 0,00%  |             |
| 5 Years (p.a.)                       | 1,19%  | 3,16%  |        |             |
| Since Inception (p.a.)               | 10,21% | 10,72% | -4,00% |             |
| ** Returns are quoted gross of fees. |        |        |        | 1 Month 3 M |

\* Returns are quoted gross of fees.



### **CARBON FOOTPRINT**

The Mergence ESG Fund is conscious of its carbon footprint and is actively encouraging improved disclosure and carbon management across all JSE listed companies. The Mergence ESG Fund's Carbon Footprint is available on request.

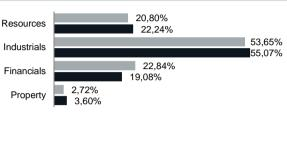
Mergence Investment Managers (Pty) Ltd, 2nd Floor, Cape Town Cruise Terminal, Duncan Road, V&A Waterfront, Cape Town, South Africa, 8001 P O Box 8275, Roggebaai, 8012 / T: +27 21 433 2960 / F: +27 433 0675 / E: info@mergence.co.za

## Fund fact sheet

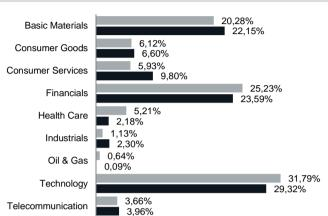
# Mergence ESG Equity Fund

30 November 2020 - Issued: 20 December 2020

## **BROAD SECTOR EXPOSURE**



## SECTOR EXPOSURE



MERGENCE

■Mergence ESG Equity Fund ■FTSE/JSE SWIX

#### PORTFOLIO MANAGEMENT



## Peter Takaendesa, Bcom (Economics), M Com (Finance & Economics)

### Head: Equities

Peter joined Mergence in 2014 as a senior equity investment analyst specialising in the technology, media, and telecoms (TMT) sector. He has over 12 years' financial services industry experience during which time he worked for Credit Suisse Standard Securities and RMB Morgan Stanley. Peter also received top ratings in the Financial Mail annual analyst rankings and winning the ABSIP South Africa equity analyst of the year in 2011 are some of Peter's achievements. In November 2019, Peter was promoted to Head of Equities for Mergence Investment Managers. He obtained an MCom at Rhodes University majoring in Finance and Economics, followed by several professional industry certifications. Before joining the financial services industry, Peter was a university lecturer in Economics and published several papers in leading academic journals. He is a regular commentator in the media.



### Izak van Niekerk, B Com (Hons), CA (SA)

#### Co-Portfolio Manager

Izak joined Mergence in 2011 as an Equity analyst, he plays an active role within the investment team focussing on equity research. He is a qualified chartered accountant and has over 14 years' experience in the financial services industry as well as BAcc (Hons) from the University of Stellenbosch and is a member of SAICA. Before joining Mergence Investment Managers in 2011, he spent two years at PricewaterhouseCoopers in Johannesburg as an audit manager for financial services clients in the Banking and Capital Markets division. In November 2019, he was appointed as a Co-Portfolio Manager for Listed Investments at Mergence Investment Managers.

Mergence Investment Managers (Pty) Ltd (Mergence), Reg No.2004/021426/07, is a licensed financial services provider under the Financial Advisory and Intermediary Services Act No. 37 of 2002 (FAIS) (FSP No 16134) and is approved by the Registrar of Financial Services Providers (www.fsb.co.za). The availability of a complete list and description of all of the firm's GIPS composites is available upon request. Additional information regarding policies for calculating and reporting returns is available upon request . Though Mergence take care in the accuracy of data, we take no responsibility for any information contained herein or attached. Such information is not intended nor does it constitute financial, tax, legal, investment or other advice, including but not limited to "advice" as defined in FAIS. Mergence does not guarantee the suitability or potential value of any information found in this communication. The user of this communication should consult with a qualified financial advisor before relying on any information found herein and before any decision taking action in reliance thereon. The user of any information should be aware that the market fluctuate and the value of investments and that changes in rates of exchange may have an effect on the value, price or income investments. Therefore it is possible that an investor may not retain the full amount invested. Past performance is not necessarily a guide to future investment performance. Fund performance figures are gross of management fees, net of all applicable withholding & gross of SA capital gains taxes.

Mergence Investment Managers (Pty) Ltd, 2nd Floor, Cape Town Cruise Terminal, Duncan Road, V&A Waterfront, Cape Town, South Africa, 8001 P O Box 8275, Roggebaai, 8012 / T: +27 21 433 2960 / F: +27 433 0675 / E: info@mergence.co.za